Biotinylated Human CCR2b Protein-VLP

Cat. No. CCR-HM02BB

ᠺ᠕ᢏᠴᡃ᠐᠍᠋ᠶ

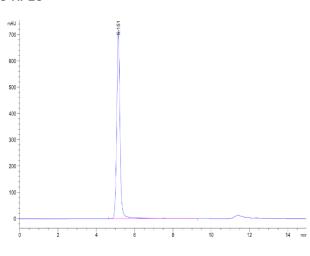
Description Record

Source	Recombinant Biotinylated Human CCR2b Protein-VLP is expressed from HEK293.
	It contains Met1-Leu360.
Accession	P41597-2
Molecular Weight	The target protein has a predicted MW of 42.9kDa.
Endotoxin	Less than 1EU per µg by the LAL method.
Purity	> 95% as determined by HPLC
Formulation and Storage	
Formulation	Supplied as 0.22µm filtered solution in PBS, 300mM L-Arginine (pH 7.4).
Storage	Valid for 12 months from date of receipt when stored at -80°C. Recommend to aliquot the protein into smaller quantities for optimal storage. Please minimize freeze-thaw cycles.
Background	
	The chemokine (C-C motif) receptor 2B (CCR2B) is one of the two isoforms of the receptor for monocyte chemoattractant protein-1 (CCL2), the major chemoattractant for monocytes, involved in an array of chronic inflammatory diseases. The actin-binding protein filamin A (FLNa) as a protein that associates with the carboxyl-terminal tail of CCR2B. FLNa emerges as an important protein for controlling the internalization and spatial

localization of the CCR2B receptor in different dynamic membrane structures.

Assay Data

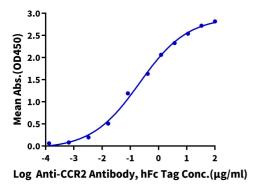




The purity of Biotinylated Human CCR2b VLP is greater than 95% as determined by SEC-HPLC.

ELISA Data





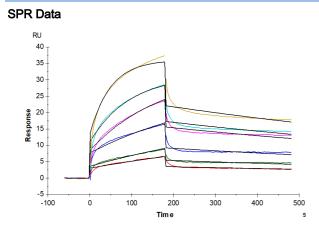
Immobilized Biotinylated Human CCR2b VLP at 5µg/ml (100µl/well) on the streptavidin precoated plate (5µg/ml). Dose response curve for Anti-CCR2 Antibody, hFc Tag with the EC50 of 0.21µg/ml determined by ELISA (QC Test).

Biotinylated Human CCR2b Protein-VLP

Cat. No. CCR-HM02BB

Assay Data





Biotinylated CCR2B VLP captured on CM5 Chip via streptavidin can bind Anti-CCR2 Antibody, hFc with an affinity constant of 2.19 nM as determined in SPR assay (Biacore T200) (QC Test).